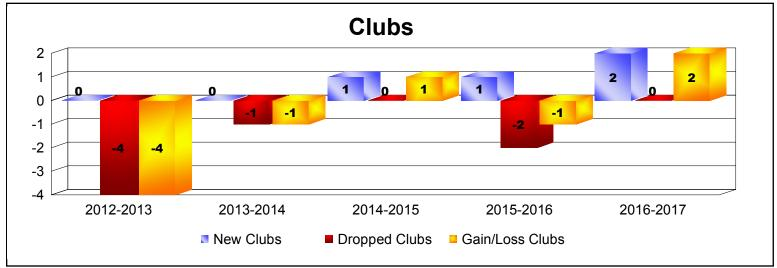
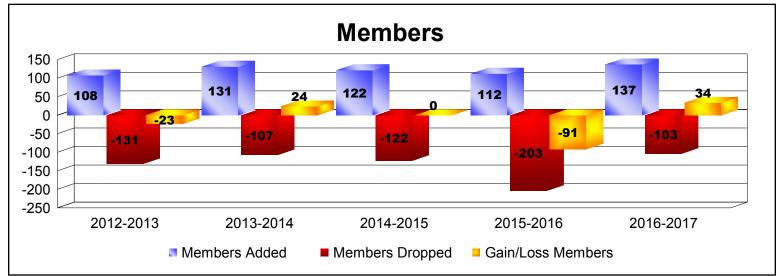
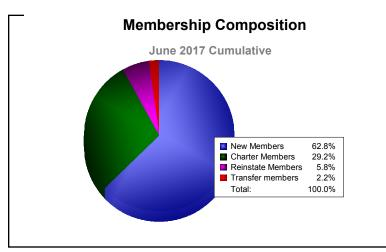
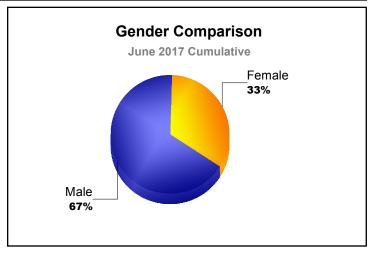
District 11 A1 As of June 2017 Cumulative

Year	New Clubs	Dropped Clubs	Gain/ Loss Clubs	New Members	Charter Members	Reinstate Members	Transfer Members	Total Member Added	Total Members Dropped	Gain/ Loss Members
2012-2013	0	-4	-4	86	2	10	10	108	-131	-23
2013-2014	0	-1	-1	108	0	19	4	131	-107	24
2014-2015	1	0	1	87	24	8	3	122	-122	0
2015-2016	1	-2	-1	70	31	8	3	112	-203	-91
2016-2017	2	0	2	86	40	8	3	137	-103	34
Average	1	-1	-1	87	19	11	5	122	-133	-11









MBR0065 Page 1 of 1 7/21/2017 12:52:32PM